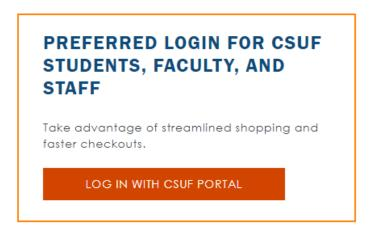
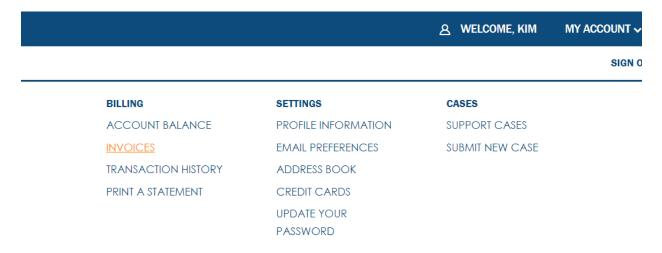
How to make a payment on your Titan Shops account

If you wish to use your Titan Shops Gift Card, Voucher or Special Account to make payment, please contact mdickerson@fullerton.edu.

1. Log into your Titan Shops account <u>here at the Titan Shops Login Page</u> using your CSUF portal credentials. Click Log In from the campus portal and it will bring you back to Titan Shops.



2. Navigate to My Account (upper right side of the page) → Billing → Invoices



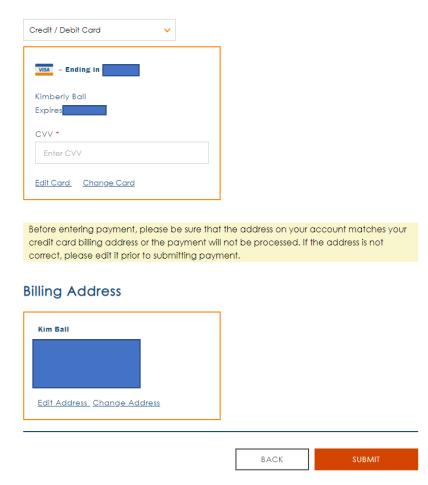
3. All open invoices will be listed. You can click on the Invoice to view the items on the invoice. Simply check the box to the left of the Invoice number and select Make a Payment → Continue.

Invoices



4. Select or add a new credit card for payment and verify the Billing Address of the credit card that you are using. If the billing address is not correct, edit or change accordingly. If payment is submitted with the wrong billing address, it will not be properly processed. Once confirmed, hit **Submit.**

Payment Method



5. When payment has been submitted you will see the following screen. Questions can be directed to titanshops@fullerton.edu

PAYMENT AND REVIEW

